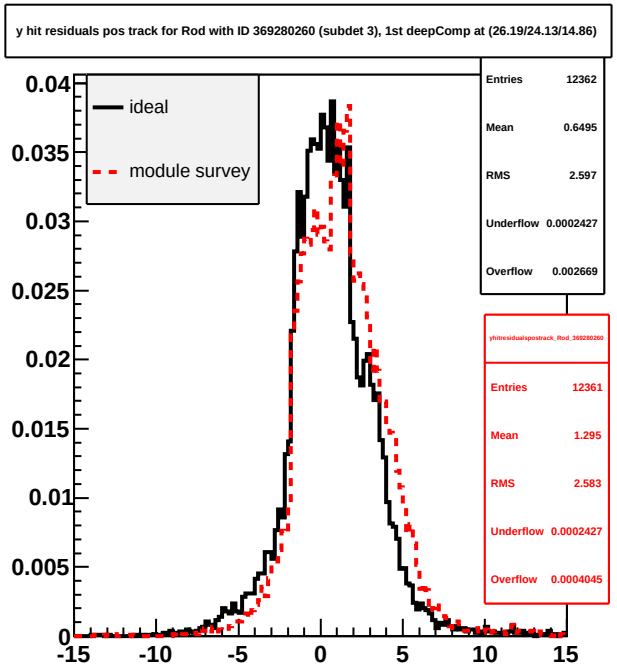
y hit residuals pos track for Rod with ID 369280260 (subdet 3), 1st deepComp at (26.19/24.13/14.86)
ideal
module survey
Entries 12362
Mean 0.6495
RMS 2.597
Underflow 0.0002427
Overflow 0.002669
yhitresidualspostrack_Rod_369280260
Entries 12361
Mean 1.295
RMS 2.583
Underflow 0.0002427
Overflow 0.0004045

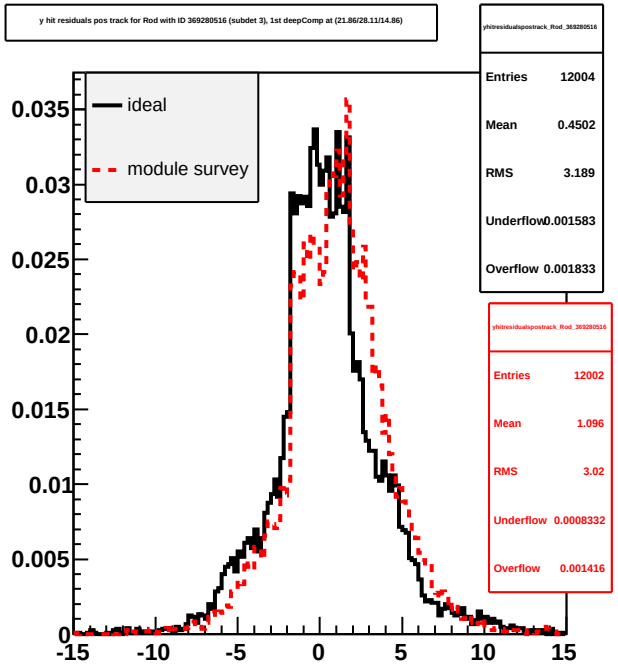
y hit residuals pos track for Rod with ID 369280516 (subdet 3), 1st deepComp at (21.86/28.11/14.86)
ideal
module survey
Entries 12004
Mean 0.4502
RMS 3.189
Underflow 0.001583
Overflow 0.001833
yhitresidualspostrack_Rod_369280516
Entries 12002
Mean 1.096
RMS 3.02
Underflow 0.0008332
Overflow 0.001416

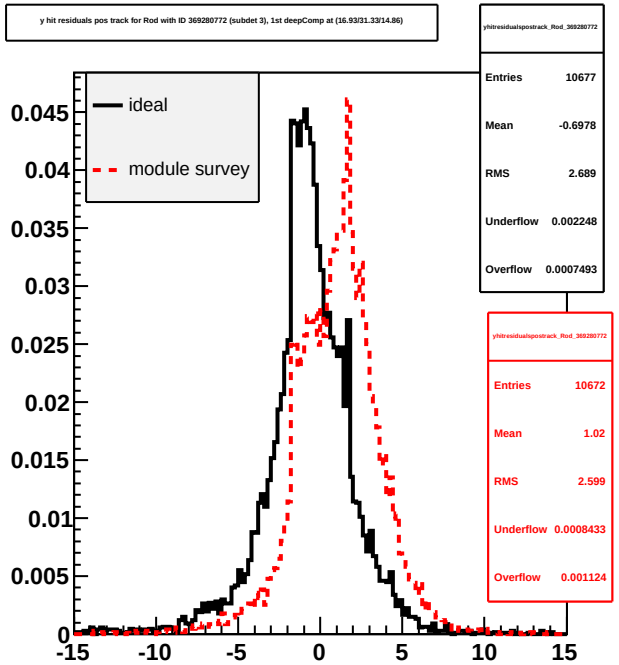
y hit residuals pos track for Rod with ID 369280772 (subdet 3), 1st deepComp at (16.93/31.33/14.86)
ideal
module survey
Entries 10677
Mean -0.6978
RMS 2.689
Underflow 0.002248
Overflow 0.0007493
yhitresidualspostrack_Rod_369280772
Entries 10672
Mean 1.02
RMS 2.599
Underflow 0.0008433
Overflow 0.001124

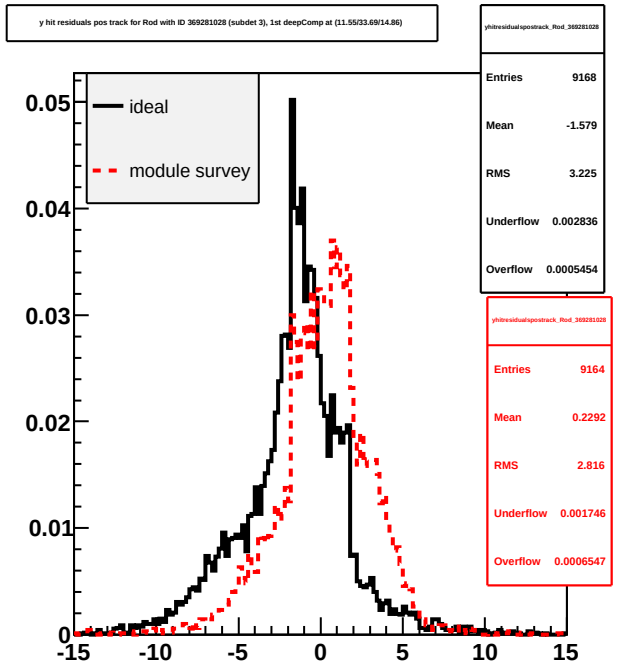
y hit residuals pos track for Rod with ID 369281028 (subdet 3), 1st deepComp at (11.55/33.69/14.86)
ideal
module survey
Entries 9168
Mean -1.579
RMS 3.225
Underflow 0.002836
Overflow 0.0005454
yhitresidualspostrack_Rod_369281028
Entries 9164
Mean 0.2292
RMS 2.816
Underflow 0.001746
Overflow 0.0006547

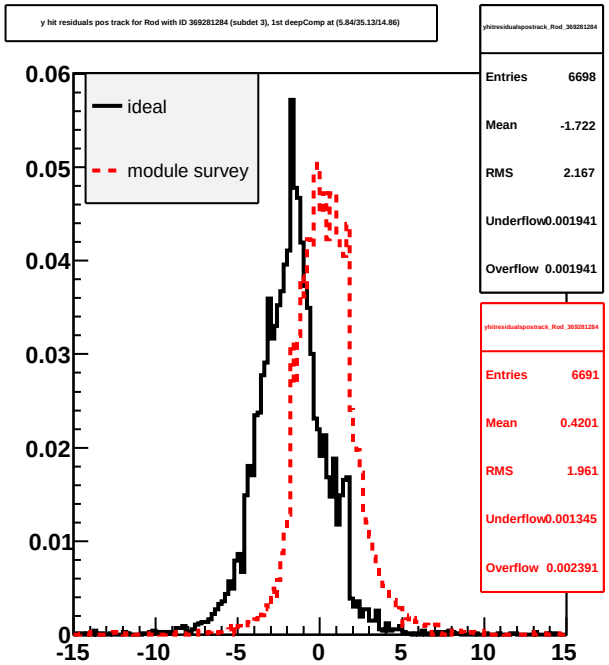
y hit residuals pos track for Rod with ID 369281284 (subdet 3), 1st deepComp at (5.84/35.13/14.86)
ideal
module survey
Entries 6698
Mean -1.722
RMS 2.167
Underflow 0.001941
Overflow 0.001941
yhitresidualspostrack_Rod_369281284
Entries 6691
Mean 0.4201
RMS 1.961
Underflow 0.001345
Overflow 0.002391

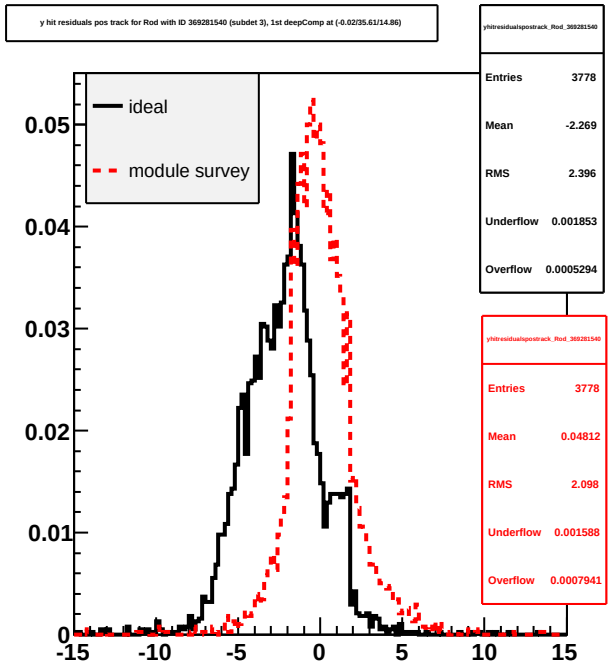
y hit residuals pos track for Rod with ID 369281540 (subdet 3), 1st deepComp at (-0.02/35.61/14.86)
ideal
module survey
Entries 3778
Mean -2.269
RMS 2.396
Underflow 0.001853
Overflow 0.0005294
yhitresidualspostrack_Rod_369281540
Entries 3778
Mean 0.04812
RMS 2.098
Underflow 0.001588
Overflow 0.0007941